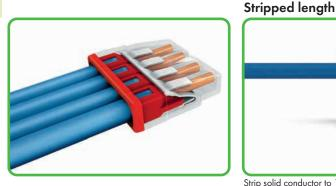
COMPACT PUSH WIRE® Connectors for Junction Boxes and Solid Conductors - Series 2273 Series

/PUSH WIRE[®]/

490





Strip solid conductor to 11 mm (see marking). Conductors are correctly stripped if the clear port shows no bare conductor on the unprinted connector side. Pic-ture shows center conductor with exceeded strip length.

Mounting carrier



The mounting carrier is suitable for both connector pro-files.

PUSH WIRE[®] connection



Termination: Insert stripped conductor until it hits backstop.

To adjust the mounting carrier, unlock the latch via 5.5 mm operating tool and move the clamping slide to the required width by rotating the tool.

PUSH WIRE® connection



Removal: Hold conductor to be removed and alternately twist left and right while pulling the connector.

Visual wiring inspection




The transparent housing shows if conductors are fully inserted; within the colored base, a clear port shows if the conductor's strip length is correct.



In the mounting carrier, connectors may be commoned in longitudinal direction using 862-482 jumpers. Please note that jumpers cannot be removed.

Testing



Testing via test port opposite to conductor entry.



PUSH WIRE® clamps the following copper conductors: solid

Convenient wiring via extremely compact design. For conductors ranging from 0.5 to 2.5 mm² (AWG 18 - 14).

Any combination of conductor sizes is possible. PUSH WIRE® clamps solid conductors ("sol."). Push-in termination of up to 8 solid conductors.

Packing unit



Wholesale package with 10 boxes for use on site

* Use contact paste "Alu-Plus" when connecting aluminum conductors Item No. 249-130, see Section 14

Mounting carrier

COMPACT PUSH WIRE® Connectors for Junction Boxes and Mounting Carrier 2273 Series

491

12

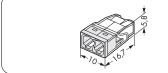
0.5 - 2.5 mm² "s" AWG 18 - 14 "s"	0.5 - 2.5 mm ² "s" AWG 18 - 14 "s"	0.5 - 2.5 mm ² "s" AWG 18 - 14 "s"	
450 V/4 kV/2	450 V/4 kV/2	450 V/4 kV/2	
I _N 24 A	I _N 24 A	I _N 24 A	



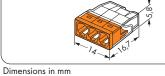


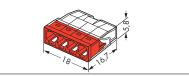


Item No.	Pack. Unit	Item No.	Pack. Unit	Item No.	Pack. Unit	
COMPACT PUSH WIRE® connector for junction box-		COMPACT PUSH WIRE® connector for junction box-		COMPACT PUSH WIRE [®] connector for junction box-		
es,		es,		es,		
2-conductor connector,		3-conductor connector,		4-conductor connector,		
transparent housing, white cover		transparent housing, orange cover		transparent housing, red cover		
2273-202	1000 (10x100)	2273-203	1000 (10x100)	2273-204	1000 (10x100)	



Dimensions in mm





Dimensions in mm



Item No.	Pack. Unit	Item No.	Pack. Unit		Item No.	Pack. Unit
COMPACT PUSH WIRE [®] connector for junction box-		COMPACT PUSH WIRE [®] connector for junction box-		Mounting carrie	er,	
es,		es,		for single- (14 mm) and double-row (18.5 mm) connector		
5-conductor connector,		8-conductor connector,				
transparent housing, yellow cover	transparent housing, yellow cover transparent housing, yellow cover					
2273-205	1000 (10x100)	2273-208	500 (10x50)	orange	2273-500	50 (5x10)
(
	2					
	2					
	•					
~		18 101				



Dimensions in mm

Certification organizations can be found in the overview on pages 622 and 623.



12