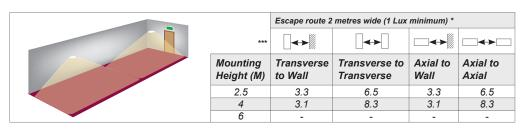
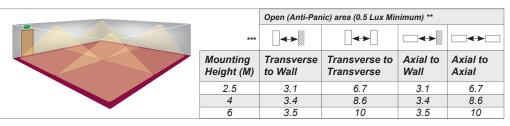
Beacon LED Emergency Adjustable Downlight Supplied c/w Remote Driver and Battery Pack





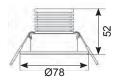






	Code	Lamp	Description
	ABLED/3NM	LED	5W Non-Maintained
Accessory	ASBP/9		3.6V 4.5Ah Ni-Cd Replacement Battery

- LED Non-Maintained adjustable die-cast aluminium downlight
- 3 hour emergency output
- Power and green charge LED are discreetly incorporated within the head
- 120° beam angle





- 1 lux minimum must be used for all marked emergency escape routes, to be measured down the centre line of the escape route itself
- 0.5 lux minimum must be used for areas larger than 60m², the maximum value is to be measured across the area excluding 0.5 metre border around the edge of the room
- Explanation of the symbols:-Transverse Wall Distance to wall from side of fitting Transverse - Transverse Side to side spacing Axial - Wall Distance to wall from end of fitting Axial - Axial

End to end spacing

LED Information

Total (Watts)	5W			
Lumens Delivered				
Emergency Mode	136lm			
Beam Angle	120°			
CCT	6500K			
Input	230V			
Hertz	50/60Hz			
Operating Temp	0°C to 45°C			





