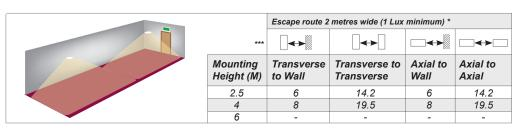
Merlin LED Emergency Downlight Supplied c/w Remote Driver and Battery Pack

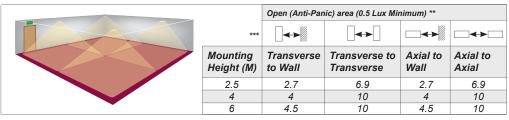






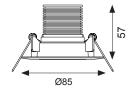






	Code	Lamp	Description
Self-Test	AMELED/ER/3NM/ST	LED	5W Non-Maintained - Escape Route
	AMELED/OA/3NM/ST	LED	5W Non-Maintained - Open Area
Accessory	ASBP/9	3.6V 4.5Ah Ni-Cd Replacement Battery	

- Ultra-low profile recessed self-test emergency downlight
- Self-test as standard
- Option of escape route or open area models
- High specification optic design and performance allows increased spacing providing reduced cost
- Up to 17.8 metres spacing between luminaires





- 1 lux minimum must be used for all marked emergency escape routes, to be measured down the centre line of the escape route itself
- 0.5 lux minimum must be used for areas larger than 60m², the maximum value is to be measured across the area excluding 0.5 metre border around the edge of the room
- Explanation of the symbols:-Transverse - Wall Distance to wall from side of fitting Transverse - Transverse Side to side spacing Axial - Wall Distance to wall from end of fitting Axial - Axial End to end spacing

LED Information

Total (Watts)	5W			
Lumens Delivered				
Emergency Mode				
Open Area	277lm			
Escape Route	227lm			
Beam Angle				
Open Area	108°			
CCT	6500K			
Input	230V			
Hertz	50/60Hz			
Operating Temp	0°C to 45°C			





