# Emergency





118 IP65 LED EXIT BULKHEAD



119 LED EXIT BLADE



120 EXIT BOX



121 TWIN SPOT



122 RECESSED LED DOWNLIGHT



123 SURFACE LED DOWNLIGHT

# IP65 Exit Bulkhead

#### Direct 8W T5 retrofit LED exit bulkhead



**5 year** Extended warranty\*

- IP65, ideal for all commercial and industrial applications
- Supplied with up/down/left/right running man legends as standard
- Self test as standard (7W version only)
- 100% maintained and non-maintained modes
- Hinged LED gear tray for fast installation
- Side and rear conduit entry points

✓ JC50301



# CODE DESCRIPTION WATT LUMENS (DC) LUMENS (AC) JC50301 Exit bulkhead - Self test 7W 190 430 JC50321 Exit bulkhead 3W 120 122

\*Requires online registration.

#### CLASSIFICATION

⊕ Class 1IP65 | 240V

#### LED



JC50301 - 6000K | CRI: Ra (80) JC50321 - 6000K | CRI: Ra (85)

#### **FINISH**

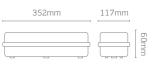
White



#### CONSTRUCTION

Body - Polycarbonate Diffuser - Prismatic polycarbonate LED gear tray - White painted steel

#### JC50321



#### JC50301

-	350mm	 117mm	
			76mm

118 Emergency jcc.co.uk

#### CLASSIFICATION

Class 1 (a)
IP20 | 240V

LED



6000K | CRI: Ra (78)

**FINISH** 

White



#### CONSTRUCTION

Body - Polycarbonate frame Legend - Acrylic

# Exit Blade

### Contemporary LED exit wall blade




5 year

Extended warranty\*

- Hinged frame for wall and ceiling mounting applications
- Visible from a distance of 24 metres
- Supplied without running man legend
- Running man legend kits bought separately

✓ JC50302 (Shown with JC50308)





CODE	DESCRIPTION	WATT	LUMENS (DC)	LUMENS (AC)
JC <b>50302</b>	Exit bulkhead	3W	50	50
JC <b>50308</b>	Running man kit - Arrow left & right	-	-	-
JC <b>50310</b>	Running man kit - Arrow down (x2)	-	-	-
JC <b>50311</b>	Running man kit - Arrow up (x2)	-	-	-

<sup>\*</sup>Requires online registration.

+44 (0)1243 838999 Emergency **119** 

# Exit Box

#### Direct 8W T5 retrofit LED exit box



5 year Extended warranty\*

- Visible from a distance of 24 metres
- Supplied as standard with down running man legend
- Left/right or up running man bought separately
- Top and rear conduit entry knock out points

✓ JC50303



CODE	DESCRIPTION	WATT	LUMENS (DC)	LUMENS (AC)
JC <b>50303</b>	Exit box with down arrow legend	6W	50	95
JC <b>50304</b>	Left and right running man legend	-	-	-
JC <b>50314</b>	Up running man legend	-	-	-

\*Requires online registration.

#### CLASSIFICATION





6000K | CRI: Ra (48)

FINISH White



#### CONSTRUCTION

Body - White painted steel Diffuser - Polycarbonate



#### CLASSIFICATION

Class 1 (a)
IP65 | 240V

#### LED



6000K

#### **FINISH**

White



#### CONSTRUCTION

Body - Polycarbonate Lamp head - Polycarbonate

# Twin Spot

## IP65 emergency LED twin spot



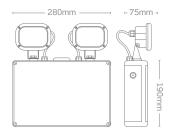
5 year

Extended warranty\*

- Durable construction
- Ideal for commercial and industrial applications
- Twin side conduit entry
- Lightweight design for quick and simple installation

✓ JC50305





CODE DESCRIPTION

JC50305 Exit bulkhead

\*Requires online registration.

WATT LUMENS
7W 470

+44 (0)1243 838999 Emergency **121** 

# Recessed LED Downlight

### Discreet 3W remote LED downlight



- Non-maintained 3W recessed downlight
- Ideal for emergency lighting in offices and corridors

**∨** JC50306



#### CLASSIFICATION

Class 2

LED



6000K

FINISH White



#### CONSTRUCTION

Body - Polycarbonate control gear in a fire retardant bag

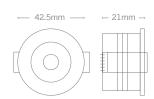
#### **CUTOUT SIZES**

Ø34mm

CODE DESCRIPTION

JC**50306** Emergency recessed LED downlight \*Requires online registration.

WATT LUMENS (DC)
3W 103



122 Emergency jcc.co.uk

#### CLASSIFICATION

#### LED



6000K

#### **FINISH**

White



#### CONSTRUCTION

Body - Polycarbonate housing, aluminium LED body

# Surface LED Downlight

Surface mount 3W LED downlight



5 year

Extended warranty\*

- Non-maintained
- Quick and simple surface mount installation
- Stylish design ideal for contemporary commercial applications

✓ JC50307





CODE DESCRIPTION

JC**50307** Emergency surface mounted LED downlight

\*Requires online registration.

WATT LUMENS (DC)
3W 103

+44 (0)1243 838999 Emergency **123**