INLIGHT





Inlight LED Lamps

The **INLIGHT** range of LED lamps is designed to provide energy saving, aesthetically pleasing, high quality alternatives to traditional halogen and incandescent lighting.

INLIGHT incorporate the latest developments in LED lighting to provide lamps that offer excellent light output whilst operating on a very low power consumption. Our aim is to help our customers save energy and money by vastly reducing electricity usage, without compromising on light output.

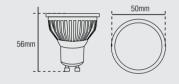
In addition to saving energy, the **INLIGHT** LED range offer superb lamp life. Our range includes products with an average 50,000 hour lifespan. That equates to 50 times greater than most incandescent lamps and 25 times longer than standard halogens.

INLIGHT LED's compliment the range of desirable lighting in the CULINA, SPA and ZINC catalogues perfectly. With their contemporary design and modern appearance the **INLIGHT** products can also inject a new lease of life into existing installations.

INLIGHT







4.5W LED Dimmable GU10 Warm White

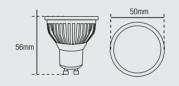
Model: INL-21506 Cap Type: GU10 Light Source: LED Diameter (mm): 50 Height (mm): 56 Colour Temp: 3000K Wattage: 4.5W Voltage: 230-240V Lumens: 350 Lifetime: 50000 Hours Pf: >0.4 Ra: 280 Beam Angle: 90°

Technical Information

Suitable for dimming Equivalent to 35 Watts







4.5W LED Dimmable GU10 Cool White

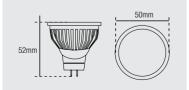
Model: INL-21505 Cap Type: GU10 Light Source: LED Diameter (mm): 50 Height (mm): 56 Colour Temp: 6000K Wattage: 4.5W Voltage: 230-240V Lumens: 350 Lifetime: 50000 Hours Pf: >0.4 Ra: \geq 80 Beam Angle: 90°

Technical Information

Suitable for dimming Equivalent to 35 Watts







4.5W LED MR16 Warm White

Model: INL-21508 Cap Type: GU5.3 Light Source: LED Diameter (mm): 50 Height (mm): 52 Colour Temp: 3000K Wattage: 4.5W Voltage: 4.5W Voltage: 12V Lumens: 350 Lifetime: 50000 Hours Pf: >0.4 Ra: ≥ 80 Beam Angle: 90°

Technical Information

Not suitable for dimming Equivalent to 35 Watts Compatible with most low voltage transformers







4.5W LED MR16 Cool White

Model: INL-21507 Cap Type: GU5.3 Light Source: LED Diameter (mm): 50 Height (mm): 52 Colour Temp: 6000K Wattage: 4.5W Voltage: 4.5W Voltage: 12V Lumens: 350 Lifetime: 50000 Hours Pf: >0.4 Ra: ≥ 80 Beam Angle: 90°

Technical Information

Not suitable for dimming Equivalent to 35 Watts Compatible with most low voltage transformers



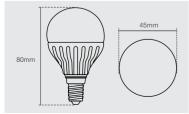
*specifications subject to change without notice











2.5W LED G9 Capsule Warm White

Model: INL-21522 Cap Type: G9 Light Source: LED Diameter (mm): 20 Height (mm): 58 Colour Temp: 3000K Wattage: 2.5W Voltage: 230-240V Lumens: 250 Lifetime: 40000 Hours Pf: >0.4 Ra: ≥80 Beam Angle: 270°

Technical Information

Not suitable for dimming Perfect replacement for halogen G9 capsule



3W LED E14 Mini Globe Warm White

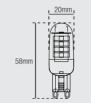
Model: INL-21516 Cap Type: Small Edison Screw Light Source: LED Diameter (mm): 45 Height (mm): 80 Colour Temp: 3000K Wattage: 3W Voltage: 230-240V Lumens: 230 Lifetime: 50000 Hours Pf: >0.4 Ra: ≥ 80 Beam Angle: 180°

Technical Information

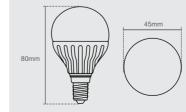
Not suitable for dimming Perfect replacement for incandescent R45 round lamps

Cap Options - B22: INL-21520 E27: INL-21518









2.5W LED G9 Capsule Cool White

Model: INL-21521 Cap Type: G9 Light Source: LED Diameter (mm): 20 Height (mm): 58 Colour Temp: 4000K Wattage: 2.5W Voltage: 230-240V Lumens: 250 Lifetime: 40000 Hours Pf: >0.4 Ra: \geq 80 Beam Angle: 270°

Technical Information

Not suitable for dimming Perfect replacement for halogen G9 capsule



3W LED E14 Mini Globe Cool White

Model: INL-21515 Cap Type: Small Edison Screw Light Source: LED Diameter (mm): 45 Height (mm): 80 Colour Temp: 4000K Wattage: 3W Voltage: 230-240V Lumens: 230 Lifetime: 50000 Hours Pf: >0.4 Ra: ≥80 Beam Angle: 180°

Technical Information

Not suitable for dimming Perfect replacement for incandescent R45 round lamps

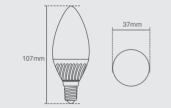
Cap Options - B22: INL-21519 E27: INL-21517

*specifications subject to change without notice

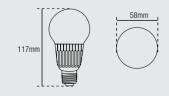












3W LED E14 Candle Warm White

Model: INL-21510

lidude: Inte-21010 Cap Type: Small Edison Screw Light Source: LED Diameter (mm): 37 Height (mm): 107 Colour Temp: 3000K Wattage: 3W Voltage: 230-240V Lumens: 230 Lifetime: 50000 Hours Pf: >0.4 Ra: ≥ 80 Beam Angle: 180°

Technical Information

Not suitable for dimming Perfect replacement for incandescent candle lamps

Cap Options - B22: INL-21514 E27: INL-21512



7W LED E27 GLS Warm White

Model: INL-21526 Cap Type: Edison Screw Light Source: LED Diameter (mm): 58 Height (mm): 117 Colour Temp: 3000K Wattage: 7W Voltage: 230-240V Lumens: 560 Lifetime: 5000 Hours Pf: >0.4 Ra: ≥ 80 Beam Angle: 320°

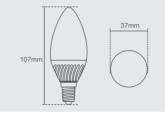
Technical Information

Not suitable for dimming Perfect replacement for incandescent GLS lamps

Cap Option - B22: INL-21528





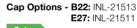




Model: INL-21509 Cap Type: Small Edison Screw Light Source: LED Diameter (mm): 37 Height (mm): 107 Colour Temp: 4000K Wattage: 3W Voltage: 230-240V Lumens: 230 Lifetime: 50000 Hours Pf: >0.4 Ra: ≥80 Beam Angle: 180°

Technical Information

Not suitable for dimming Perfect replacement for incandescent candle lamps





7W LED E27 GLS Cool White

Model: INL-21525 Cap Type: Edison Screw Light Source: LED Diameter (mm): 58 Height (mm): 117 Colour Temp: 4000K Wattage: 7W Voltage: 230-240V Lumens: 560 Lifetime: 50000 Hours Pf: >0.4 Ra: \geq 80 Beam Angle: 320°

Technical Information

Not suitable for dimming Perfect replacement for incandescent GLS lamps

Cap Option - B22: INL-21527



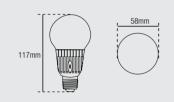
58mm

117mm

*specifications subject to change without notice







138mm

7W LED E27 GLS with Dusk Till Dawn Sensor Warm White

Model: INL-21524 Cap Type: Edison Screw Light Source: LED Diameter (mm): 58 Height (mm): 117 Colour Temp: 3000K Wattage: 7W Voltage: 230-240V Lumens: 560 Lifetime: 50000 Hours Pf: >0.4 Ra: \geq 80 Beam Angle: 320°

Technical Information

Not suitable for dimming Perfect replacement for incandescent GLS lamps



Amber Squirrel Glass Envelope with E27 to G9 Converter

Model: INL-21743 Cap Type: Edison Screw Light Source: Halogen/LED G9 Diameter (mm): 70 Height (mm): 138

Filament lamp style glass envelopes are supplied complete with an ES to G9 converter. This product is ideally suited for enhancing the look of existing external and internal lighting.

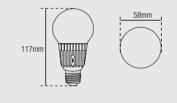
The INLIGHT LED G9 perfectly compliments this product

Technical Information

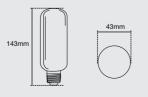
Not suitable for dimming Perfect replacement for incandescent filament lamps

Colour Option - Clear: INL-21742









7W LED E27 GLS with Dusk Till Dawn Sensor Cool White

Model: INL-21523 Cap Type: Edison Screw Light Source: LED Diameter (mm): 58 Height (mm): 117 Colour Temp: 4000K Wattage: 7W Voltage: 230-240V Lumens: 560 Lifetime: 50000 Hours Pf: >0.4 Ra: \geq 80 Beam Angle: 320°

Technical Information

Not suitable for dimming Perfect replacement for incandescent GLS lamps



Clear Tubular Glass Envelope with E27 to G9 Converter

Model: INL-21744 Cap Type: Edison Screw Light Source: Halogen/LED G9 Diameter (mm): 43 Height (mm): 143

Filament lamp style glass envelopes are supplied complete with an ES to G9 converter. This product is ideally suited for enhancing the look of existing external and internal lighting.

The INLIGHT LED G9 perfectly compliments this product

Technical Information

Not suitable for dimming Perfect replacement for incandescent filament lamps

Colour Option - Amber: INL-21745

*specifications subject to change without notice

LED Lamps & Accessories

FORUM LIGHTING SOLUTIONS LTD

GORSE MILL, GORSE STREET, CHADDERTON, OLDHAM, OL9 9RJ, UK

Sales Telephone: (+44)161-628-6622 Sales Fax: (+44)161-628-2831 Email: info@forumlightingsolutions.com Website: www.forumlightingsolutions.com

