
# **COMPACT Splicing Connectors for All Conductor Types**

## 221 Series

### CAGE CLAMP®


## - Description and Handling -




Strip wire to 11 mm / 0.43 in.



Termination: Open clamping unit using the lever and



Then lower lever to close the clamp.



Wiring fine-stranded conductors in a junction box.



Individual design of low-voltage lighting systems.





Lighting distribution in ceiling canopy



Pendant light connection in suspended ceilings

CAGE CLAMP® clamps the following copper conductors:\*

stranded

\* For aluminum conductors, see notes in Section 14.

fine-stranded, also with tinned single strands

fine-stranded, tip-bonded

#### **COMPACT Splicing Connectors for All Conductor Types** 221 Series

CAGE CLAMP<sup>®</sup>

0.2 - 4 mm<sup>2</sup> "s+st" 0.2 - 4 mm<sup>2</sup> "s+st" AWG 24 - 12 AWG 24 - 12 0.14 - 4 mm<sup>2</sup> "f-st" 0.14 - 4 mm<sup>2</sup> "f-st" 450 V/4 kV/2 **①** 450 V/4 kV/2 1 I<sub>N</sub> 32 A I<sub>N</sub> 32 A 11 mm / 0.43 in 2 11 mm / 0.43 in 2





in grounded power lines 450 V = rated voltage 4 kV = rated surge voltage 2 = pollution degree (also see Section 14)

2 Strip length, see packaging or instructions.

Item No.	Pack. Unit	Item No.	Pack. Unit
COMPACT splicing connector for all conductor		COMPACT splicing connector for all conductor	
types, 2-conductor connector,		types, 3-conductor connector,	
with levers,		with levers,	
max. continuous service temperature 105°C		max. continuous service temperature 105°C	
221-412	1000 (10×100)	221-413	500 (10x50)

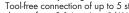






Dimensions in mm





COMPACT splicing connectors
Tool-free connection of up to 5 stripped fine-stranded conductors from 0.14 to 4 mm²/AWG 24 - 12, solid or stranded conductors from 0.2 to 4  $mm^2/AWG$  24 - 12.

#### This is how it works:

Open the clamping point using one of the orange operating levers until the lever is in vertical position. The conductor can now be inserted, then the lever can be returned to its rest position, flush with the connector housing.

The specially designed rest position of the lever reliably prevents accidental unclamping of a connected conductor. Application safety, for any type of conductor (solid, stranded, fine-stranded), is confirmed by approvals like ENEC



Item No.	Pack. Unit
COMPACT splicing connector for all conductor	
types, 5-conductor connector,	
with levers,	
max. continuous service temperature 105°C	
221-415	400 (10x40)
18,6 29,9	
4	
Dimensions in mm	

